


## MONTHLY MEMBERSHIP PROGRESS REPORT

## District 11 D2

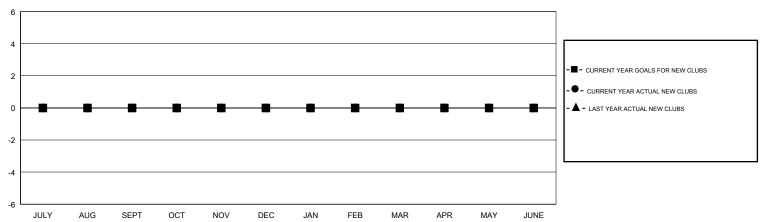
Results as of: 10/31/2018

**GMT CA** 

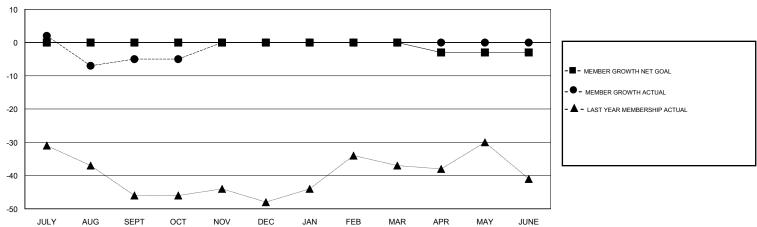


Clubs				Members			
	RESULTS FOR	R 2018-2019		RESULTS FOR 2018-2019			
QUARTER	NEW CLUB GOAL	NEW CLUBS	DROPPED CLUBS	QUARTER	MEMBER GROWTH NET GOAL	MEMBER GROWTH ACTUAL	DROPPED MEMBERS ACTUAL (including transfers)
JULY/AUG/SEPT	0	0	0	JULY/AUG/SEPT	0	14	18
OCT/NOV/DEC	0	0	0	OCT/NOV/DEC	0	7	6
JAN/FEB/MAR	0	0	0	JAN/FEB/MAR	0	0	0
APR/MAY/JUNE	0	0	0	APR/MAY/JUNE	-3	0	0

## GOALS AND ACTUAL NEW CLUBS CUMULATIVE



## GOALS AND ACTUAL MEMBERS CUMULATIVE



DROPPED CLUBS: 0  DROPPED MEMBERS		14 CLUBS OF 44 ADDED 1 OR MORE NEW MEMBERS	GENDER DISTRIBUTION  MALE 976 (77.71%)  FEMALE 280 (22.29%)  Women Percentage Fiscal Year Goal: 23%		
DECEASED	3	CLICK HERE FOR CUMULATIVE	TOTAL FAMILY UNIT MEMBERS		
CLUB CANCELLED	0	MEMBERSHIP DATA			
OTHER	21		FAMILY MEMBERS PAYING HALF DUES	111	
TOTAL	24				